

TABLE OF CONTENTS

ABOUT US

03 Vision, Purpose, Goals, Pillars

04 Board Members & Staff

05 Life Members & Subcommittees

06 Affiliated Clubs

07 2021/22 at a Glance

EVENTS

24 Events Report

26 Rockingham Foreshore Triathlon

28 SunSmart Busselton Festival of Triathlon

31 SunSmart Busselton Festival of Triathlon

Statistics

REPORTS

08 President's Report

10 Executive Director's Report

12 Membership & Clubs Report

14 Membership Statistics

15 Participation & Engagement Report

18 Development Program Report

19 Athlete Pathway Program

21 Coaching Report

22 Technical Official Report

AWARDS

32 Triathlon WA Annual Awards

34 Age Group Triathlete of the Year Winners

34 Open Triathlete of the Year Winners

35 Senior State Series Event Winners

FINANCIAL REPORT

38 TWA Financial Report

ABOUT US

Triathlon Western Australia (Triathlon WA or TWA) was established in 1986 as the governing body to oversee and promote the progress of the sports of Triathlon, Duathlon, Aquathlon and Multi-Sport in WA.

Triathlon WA is a non-profit organisation and is affiliated to the national governing body, Triathlon Australia. A sport once seen as extreme is now accessible to everyone with introductory distances for novice competitors right through to the Iron distance.

The Association focuses on encouraging a strong club membership structure which allows WA members to train within a community of like-minded people. A key focus for Triathlon WA is to promote and capitalise on the health and lifestyle benefits that come from taking part in triathlon – the physical, social and mental benefits.

Triathlon WA's work, aims to connect and inspire the community to a lifestyle of multi-sport, and promote the triathlon values. Triathlon is a sport for life, and is well positioned to play a pivotal role in shaping people's health and fitness habits from an early age.

VISION

To inspire Western Australians to embrace triathlon as a lifestyle, recreation or sporting pursuit.

PURPOSE

Achieve a sustainable sport in which members and stakeholders are well serviced and represented at a reasonable cost.

GOALS

- 1. Members and stakeholders report high levels of satisfaction with the association
- 2. The quality of events run in WA is improved
- 3. Coaching and officiating capability and capacity is improved
- 4. Clubs are run sustainably and support all ages and abilities
- 5. Volunteers are recognised and rewarded for their contribution
- 6. Participation and membership are grown sustainably
- 7. Diversity and sustainability is created in the association's revenue streams

PILLARS

- 1. Engagement
- 2. Access
- 3. Pathways
- 4. Clubs
- 5. Partnerships
- 6. Organisation



BOARD MEMBERS



Steve Lyon
President



Brenden KohVice President



Ben King
Elected Member



Sophie RowElected Member



John McCannElected Member



Morgan MarshElected Member



Ashlee MorganAppointed Member



Lauren McGregor Treasurer



Henrietta Farrell
Appointed Member

STAFF

Ashleigh AppsExecutive Director

Cathy Hoare
Technical &
Sanctioning Officer

Rebecca Bury
Commercial
Operations Manager

Mike Gee
Pathways &
Coaching Manager

Emily Ekert
Membership &
Marketing Manager

Tarquin Bateman
Administration
Coordinator

Tiffany Ferguson-Blight
Membership & Marketing Manager

(Currently on Maternity Leave) 04 I TWA 21/22 Annual Report

LIFE MEMBERS

Rob Pickard

Mark Batten

Toni O'Donnell

Peter Hall

Steve Barrie*

Stuart Fuller

Frank Stapleton

Judi Clemie
Warren Milward
Sam Prince
Peter Rash
Annie Brinkworth
Robyn Scott

Justine Bolton

SUBCOMMITTEES

Audit & Risk Committee

Brenden Koh (Chair)

Peter De Leo

Matthew Pilbeam

Jeni Preen

Lauren McGregor

Ashleigh Apps (Secretariat)

Board Nomination Committee

Libby Fulham (Chair)

Brett Rodger

Rae Pearce

Jeff Dick

Danni-Lee Grace

Ashleigh Apps (Secretariat)

Technical Reference Panel

Steve Norton (Chair)

Damien D'Antoine

Gaye McKean

Sue Scott

Cathy Hoare (Secretariat)

Women in Triathlon Committee

Brianna Rositano (Chair)

Victoria Burrows-Bilton

Alexandra Northey

Emma Pass

Jeni Preen

Robyn Scott

Emily Ekert (Secretariat)

^{*}deceased

AFFILIATED CLUBS











































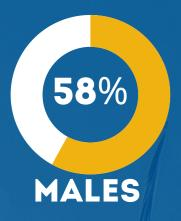


2021/22 AT A GLANCE



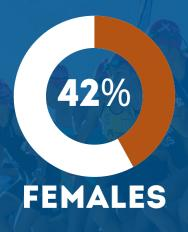




















1.14 MILLION IMPRESSIONS

(Facebook & Instagram post views)

07 | TWA 21/22 Annual Report



PRESIDENT'S REPORT

This season has been another challenging and rewarding one where we once again faced impacts due to the COVID-19 pandemic. However, I believe TWA has performed well and delivered for our awesome triathlon community this season. This is my final year as a Board Member and as President and will therefore be my last annual report.

From a membership perspective, we unfortunately saw a marginal decrease in members, but a lower decline than the national average. The main challenge the sport faces in this regard is clearly communicating the value proposition of a Triathlon Australia membership, an area I hope the national body puts more emphasis on.

Earlier this year we saw the successful delivery of the inaugural SunSmart Busselton 100. It was a fantastic weekend of triathlon with perfect racing conditions for the long course on Saturday. The race has been years in the planning and has been a topic of discussion at a Board level for the four (4) years I have been involved. It was brilliant to see the event delivered successfully and with increased participation numbers. The event is wholly owned and run by TWA, meaning that any profits from the event get reinvested back into supporting the triathlon community in WA. So I would encourage you all to keep supporting the SunSmart Busselton Festival of Triathlon and the SunSmart Busselton 100 in years to come.

From a financial perspective, the association continues to go from strength to strength. When I joined the Board four (4) years ago, financial stability and sustainability were key concerns of mine. The Association reported a \$67,000 loss that year and reserves of \$400,000 were dwindling. It is pleasing to see that we are managing our finances well and are in an enviable financial position compared to other Triathlon State Associations. We are pleased to present this year's financial reports having in excess of \$900,000 in reserves.

Conversations continue with Triathlon Australia around their new governance model. The model is aimed at centralising governance, finances and resourcing for all States under a "Future Operating Model". The TWA Board still does not believe that adopting the model is in the best interests of our members. There has been no tangible evidence provided to date that the model is delivering on the promises of increased membership and more efficient State and National operations. We will, however, continue to keep an open mind and work collaboratively with Triathlon Australia and other State Associations around the country.

PRESIDENT'S REPORT CONTINUED

I would like to personally thank my fellow TWA Board Members, Brenden Koh (Vice President/Audit and Risk Committee Member), Lauren McGregor (Treasurer/Audit and Risk Committee Member), John McCann, Ben King, Sophie Row, Henrietta Farrell, Morgan Marsh and Ashlee Morgan for their valuable contributions and leadership over the last year.

I would also like to thank all Board Sub-Committee Members on the Audit and Risk Committee, Nominations Committee, Women in Triathlon Committee and Technical Reference Panel for their advice and contributions throughout the year. Thanks also to our Life Members for providing their guidance to the Association.

On behalf of the Board, I would like to extend our sincere gratitude to our incredible Executive Director, Ashleigh Apps. Ash continues to play a key role in the successes of the organisation and should be recognised for the incredible work she does. I'd like to welcome Glenn Te Raki to the position of Executive Director whilst Ash is on maternity leave. Glenn has big shoes to fill, but I'm sure he'll do a great job. We welcomed new staff to the organisation over the year with Emily Ekert, Rebecca Bury and Mike Gee working alongside Tarquin Bateman and Cathy Hoare. I would also like to thank them for their hard work and efforts throughout the year.

A massive thank you to the hundreds of volunteers involved in all areas of our sport in WA, the sport would be far worse off without you all. We appreciate and commend the sacrifices you make so that we can enjoy what the sport has to offer.

Lastly, as I step down from the Board and the President role, I'd like to thank everyone for their support over the years. I've personally learned a lot over the last four (4) years, and I'm very thankful for the opportunity I was given to be on the Board and to lead the sport in WA. TWA is in a great place and I hope it continues to improve year on year. The incumbent Board Members are fantastic and I have no doubt they will work to continuously improve the sport for everyone involved. Thank you.

STEVE LYON
President





EXECUTIVE DIRECTOR'S REPORT

2021/2022 was a year of considerable change and opportunity for Triathlon Westen Australia. With the dissolution of the IRONMAN contract for our marquee event, we were able to rebrand the SunSmart Busselton Festival of Triathlon and launch the SunSmart Busselton 100. The support of the WA triathlon community, who embraced this change, was integral to the success of this inaugural event.

Triathlon WA club administrators, coaches, race directors and volunteers have faced many unforeseen challenges over the last few years. However, they have worked tirelessly to continue to provide programs and other opportunities to triathletes of all ages and levels.

The operational focus has centred on efficiency, communication and achieving our strategic goals. Building club resources, reducing administration processes and ensuring clubs are supported with critical services was (and will continue to be) the core focus. Triathlon WA continued to provide valuable experiences for our members, and high quality race opportunities to engage the wider public.

The new partnership with Outside the Locker Room and Star Physio will assist clubs and coaches with mental health and physical health services through engagement and education.

It was pleasing to see participation numbers increase across racing starts in WA, and we will be working with race directors and clubs to continue this trend into future years.

We welcomed three (3) new staff members to Triathlon WA over the season, Rebecca Bury (Commercial Operations Manager), Emily Ekert (Membership and Marketing Manager) and Mike Gee (Athlete and Coach Pathway Manager). All of them hit the ground running within their respective areas. Thanks goes out to Cathy Hoare (Technical and Sanctioning Officer) who continues to support our race directors and technical team, and Tarquin Bateman who provides administration and marketing support to the organisation. It's a small, yet passionate team who works tirelessly behind the scenes.

EXECUTIVE DIRECTOR'S REPORT CONTINUED

Our sport is supported by a number of partners who invest in the growth and development of Triathlon WA. Special thank you to DLGSC, Heathway and Lotterywest, Tourism WA, the City of Busselton, and the City of Rockingham. Along with all of our corporate partners who support our organisation and events.

We thank our community of clubs, coaches, officials, committees, staff and volunteers for their excellent work. Thank you to the volunteers on the Triathlon WA Board, led by President Steve Lyon, who provide their time, expertise and support to drive the strategy and long-term direction for the sport. We also thank our committees and working groups who support the Triathlon WA Board throughout the year. We are again looking forward with optimism and we wish you all the best for a successful and prosperous 2022/23 season.

ASHLEIGH APPS

Executive Director

TWA Principal Partners









TWA Supporting Partners







🔏 KEEP ON RUNNING

TWA Community Partners











MEMBERSHIP & CLUBS REPORT

Written by Emily Ekert

Following a comprehensive membership review to address trends of declining membership over recent years, Triathlon Australia introduced a new membership platform in 2021 along with a restructured membership offering for the 2021/22 season. Due to the change in platforms, auto-renewal was not possible, so clubs worked tirelessly to ensure their members registered for the season using the new platform. Clubs also adapted quickly to GoMembership and the new membership structure which made the transition more seamless than anticipated.

Despite a slight increase in memberships between the two (2) preceding seasons, Triathlon WA saw a 6% reduction in memberships in 2021/22. Males accounted for 58% of the membership and females made up 42%. Similar to previous years, the majority of WA members were aged between 30 and 54 (62%). Surprisingly, 30% of the membership consisted of new members (never held a Triathlon Australia membership previously) which indicates the sport was exposed to a new market.

As part of the 2021/22 membership offering, Triathlon WA facilitated member education sessions on several topics. These included multiple nutrition seminars, an injury management workshop, considerations for training as a female athlete, basic bike mechanics and a swimming skills session for Premium Members. Triathlon WA is excited to provide further education sessions to our members next season.

This season we welcomed back our 21 previously affiliated clubs plus one more, Western Australia Police Triathlon Club (WAPTC). Our club system covers the Perth metropolitan area and expands into the regional hubs of Bunbury, Busselton, Albany, Mandurah, Kalgoorlie, and Esperance. Eight (8) affiliated WA clubs experienced a growth in membership in 2021/22 which was fantastic to see.

At the beginning of the season, Triathlon WA conducted a Club Development Project which involved a club audit. The project resulted in a detailed gap analysis and the establishment of resources to assist Club Committees with managing and developing their clubs.

MEMBERSHIP & CLUBS REPORT CONTINUED

A Club Development Toolkit was distributed to clubs to aid in a number of areas including strategic and financial planning, marketing and policies and procedures.

In line with the Club Development Project, Triathlon WA started implementing a workshop series that targeted the key areas identified in the gap analysis. Volunteer management and governance workshops were held during the season to develop the skills of Club Committee members. Triathlon WA will look to administer further workshops next season.

Thanks to our partnership with SunSmart, six (6) clubs were awarded a funding grant of \$2,000 to enact initiatives that increase awareness of the SunSmart message. The successful applicants were Armadale, EFS, Mandurah, Perth, WA Police, and Rockingham Triathlon Clubs. These clubs were awarded the funding as they were able to demonstrate how they currently promote SunSmart messaging, the policies that have been implemented into their club activities and an effective initiative the club would enact with the grant. The funding was spent on SunSmart merchandise, club marquees and other SunSmart initiatives.

The Triathlon WA Interclub Series, now in its second year, consisted of 13 events held across WA including multiple regional locations such as Corrigin, Esperance and Kalgoorlie. Triathlon WA members participated in the Series nearly 1,500 times throughout the year with the most popular events being the SunSmart Busselton 100 and the Giant Mandurah State Interclubs (see the figures on page 25). The winning club in each Conference was awarded \$250, with the overall winning club being awarded an additional \$500. The winners were:

- North Metropolitan Conference Champions North Coast TC
- South Metropolitan Conference Champions Mandurah TC
- Regional Conference Champions Bunbury TC
- Overall Champions North Coast TC

Triathlon WA looks forward to building memberships and supporting clubs again in season 2022/23.



MEMBERSHIP STATISTICS

Category	2018/19	2019/20	2020/21	2021/22
Adult	1809	1699	1786	1660
Junior	375	298	216	225
TOTAL	2184	1997	2002	1885
	· ·			
Gender	2018/19	2019/20	2020/21	2021/22
Male	1292	1173	1187	1091
Female	892	824	815	794
TOTAL	2184	1997	2002	1885
	9		E/G	
Location	2018/19	2019/20	2020/21	2021/22
Metro WA	1672	1549	1599	1510
Regional WA	496	436	392	364
Outside WA	16	12	11	11
TOTAL	2184	1997	2002	1885

PARTICIPATION & ENGAGEMENT REPORT

Written by Emily Ekert

Triathlon WA conducted 71 visits to 22 different schools throughout the 2021/22 season to deliver the Junior TRYstars program and another two (2) schools ran teacher-delivered programs. Eight (8) of these programs were funded through Sporting Schools and 11 schools were in regional areas. A total of 1,903 students engaged in the schools' programs, creating 4,772 individual exposures to the sport (number of visits multiplied by the number of students in each session). These programs were a great way to expose primary school students to the sport and encourage them to continue participating through their local club.

School Visits	2019/20	2020/21	2021/22
No. Schools	11	19	22
No. Visits	62	45	71
Total Exposures	2,475	2,779	4,772
Regional Schools	2	10	11
Regional Visits	5	10	15
Regional Exposures	78	814	1,695

The SunSmart Kids Triathlon Series was a successful participation initiative held in 2021/22 by Triathlon WA clubs. The Series, which was funded and supported by Triathlon WA, encouraged host clubs to create a fun, safe, friendly, and enjoyable race environment for kids aged 7-15 years. The aim of the Series was to increase participation in the sport and inspire children to lead active and healthy lifestyles. The races were also an opportunity for Triathlon WA and clubs to raise awareness and increase positive attitudes towards the SunSmart message and healthy participation.

12 SunSmart Kids Triathlons featured on the 2021/22 season calendar with nearly 700 kids participating in the Series. Four (4) of these events were held in regional towns - Kalgoorlie, Mandurah, Corrigin and Busselton. Every child received a swim cap, a finisher medal and a colouring-in sheet again this year as the focus was on participation over performance. Long-sleeved SunSmart rashies were also given to the clubs to be distributed amongst participants.





PARTICIPATION & ENGAGEMENT REPORT CONTINUED

Event Name	Date	Participants
SunSmart Kids Triathlon EFS	10/10/21	36
SunSmart Kids Triathlon Kalgoorlie	21/11/21	33
SunSmart Kids Triathlon Rockingham	12/12/21	65
SunSmart Kids Triathlon EFS	19/12/21	43
SunSmart Kids Triathlon Oceanic	16/01/22	35
SunSmart Kids Triathlon Armadale	23/01/22	21
SunSmart Kids Triathlon North Coast	04/02/22	30
SunSmart Kids Triathlon Foreshore	06/04/22	60
SunSmart Kids Triathlon Mandurah	27/02/22	30
SunSmart Kids Triathlon Corrigin	05/03/22	55
SunSmart Kids Triathlon Busselton	01/05/22	260
Total		668
Location of SunSmart Kids Triathlon	No. Events	Participants
Metropolitan Perth	8	290
Regional Western Australia	3	378
Total	11	668

Now in its second year, the SunSmart Time to Tri program for beginners was facilitated by Triathlon WA. Clubs were able to apply for funding and other support to run an 8-week triathlon program aimed at new participants in the sport. Five (5) programs were held this year including two (2) Women Only and one (1) Men Only programs, engaging over 80 participants.

As part of the program, Triathlon WA hosted a Beginners Workshop and a Nutrition Webinar for the participants. They all received a water bottle and a free Triathlon Australia 8-week trial membership as part of their registration.

In addition to the SunSmart Time to Tri novice programs, Triathlon WA partnered with recreation centres and clubs to deliver the indoor beginners program, TriActive. This 6-week program targeted adults starting or returning to regular physical activity and those looking to take on a new challenge.

16 | TWA 21/22 Annual Report

PARTICIPATION & ENGAGEMENT REPORT CONTINUED

Three (3) TriActive courses were held throughout the 2021/22 season including one (1) in Esperance. The two (2) metro programs sold out and all participants raced in a beginner-friendly event on the TWA calendar.

Three (3) clubs facilitated TRYstars programs during the 2021/22 season. The participation-focused programs ran for 6-8 weeks and were aimed at juniors aged 5-15 years who were relatively new to the sport. North Coast, Rockingham and Busselton Triathlon Clubs hosted these programs in the lead up to their SunSmart Kids Triathlon events to ensure the juniors were prepared and had some experience in each discipline. The aim of the program was to encourage the children to lead an active and healthy lifestyle, with a focus on the SunSmart message.

Triathlon WA once again facilitated the Come & Tri Week initiative in 2022 for the second year in a row. The aim of Come & Tri Week was to attract new participants to the sport of triathlon across the State. Clubs were encouraged to participate in the initiative by opening their regular training sessions or hosting a specific session for beginners, so they had the opportunity to experience the sport in a safe, welcoming and fun environment. Triathlon WA supported the clubs by providing marketing collateral, promoting the event and taking registrations.

Seven (7) clubs hosted 22 beginner-friendly sessions over Come & Tri Week in January 2022, resulting in 44 registrations. The sessions were a mix of swimming, cycling and running skills with one (1) club hosting a 'Splash and Dash' event. Overall, the initiative was quite successful with some participants joining Triathlon WA as members following the trial membership period. Several areas for improvement were identified which will be crucial when planning the event again next season.

Triathlon WA hosted a Women in Triathlon information session at the Season Launch in 2021. 30 females attended to listen to topics presented by guest speakers including women's pelvic health and how to change a tyre. Additionally, in the lead up to the Every Woman Triathlon, Triathlon WA presented a Women's Beginners Seminar which involved a female coach, athlete and Technical Official sharing their triathlon journey and providing tips for women new to the sport.





DEVELOPMENT PROGRAM REPORT

Written by Mike Gee

The focus of the Triathlon WA Athlete Pathway Program in 2021/22 was draft legal races and skills sessions for the athletes in the program. Importance was placed on these key areas to give WA juniors the best opportunity to develop in race situations. We had 33 junior athletes register for the program this year.

The education, race and skill sessions during the program included:

- A transition session
- An open water skills session
- Super sprints & a mixed relay at Champion Lakes
- A mixed relay at Ern Halliday Recreation Camp
- Super sprints & a mixed relay at Champion Lakes in March
- Three webinars on health and nutrition
- Three webinars on sports psychology

COVID-19 continued to limit our travel interstate during the 2021/22 season. However, in April 2022 11 WA athletes relished the opportunity to travel to Runaway Bay to compete against the other States at the Australian Super Sprint Championship. Tommaso Puccini placed second in the Male Junior A Final and Indie Arbuckle crossed the finish line in third place in the Female Junior A Final. A total of eight (8) WA athletes made the A Finals.

Rhianna Hepburn continued the fantastic trend of results achieved by WA athletes at the Werribee South Beach Triathlon when she was crowned Oceania Triathlon Junior Champion. Madison Toovey placed ninth (9th) and Tommaso Puccini placed 22nd at the same event. The trio also placed fifth (5th) in the team relay event.

Congratulations to Rhianna Hepburn on her win in Werribee and on being awarded Triathlon WA Pathway Athlete of the Year.

ATHLETE PATHWAY PROGRAM

Talent Squad

Name	Club
Madison Toovey	North Coast Tri Club
Tommaso Puccini	UWA Tri Club
Rhianna Hepburn	UWA Tri Club
Josh Neervoort	Fremantle Tri Club
Indie Arbuckle	XTR Tri Club
James Kjellgren-Lewis	Fremantle Tri Club
Bridie Crew	North Coast Tri Club

Development Squad

Name	Club
Reece Harris	Mandurah Tri Club
Rowan Kerr	Exceed Tri Club
Adam White	Exceed Tri Club
Zeke Tinley	Bunbury Tri Club
William Kilshaw	Fremantle Tri Club
Jess Claxton	XTR Tri Club
Abbie Crew	North Coast Tri Club
Erin Driscoll	North Coast Tri Club
Michael Baker	Rockingham Tri Club
Eva Czislowski	Break Your Limits Tri Club
Josh Fletcher	North Coast Tri Club
Ivan Nagel	EFS Tri Club

ATHLETE PATHWAY PROGRAM

Development Squad Continued

Name	Club
Jemima Schirmer	Fremantle Tri Club
Connor Richards	North Coast Tri Club
Emily White	Exceed Tri Club
Daniel Stewart	EFS Tri Club
Jacob Palmer	Break Your Limits Tri Club
Billie Mincham	Fremantle Tri Club
Will Cramsie	North Coast Tri Club
Rebecca Puccini	UWA Tri Club
Ava Henville	Exceed Tri Club
Amelie Erskine	North Coast Tri Club

Next Generation Squad

Name	Club
Brie Macdonald	EFS Tri Club
Annabelle Behan	Bunbury Tri Club
Lucienne Brozicevich	Fremantle Tri Club
Ben Mostert	EFS Tri Club

COACHING REPORT

Written by Mike Gee

With the introduction of the new Foundation Coaching Course, new coaches had the opportunity to improve their skills and provide suitable coaching options for clubs to better cater for their members.

Triathlon WA ran the following courses during the 2021/22 season:

- Foundation Coaching Course in September 2021
- Development Coaching Course in October & December 2021
- Foundation Coaching Course in April 2022

These courses identified key areas for further coach education and as a result, the following education sessions were conducted:

- Mental skills with Kate Bevilaqua
- · Running biomechanics for coaches with Ben Green
- Stroke correction for coaches with Stu Denton
- Bike skills for coaches with Stu Durham
- Coaches round table after the Foreshore Rockingham race on athlete induction
- Coaches round table on athletes returning from COVID-19

Alex Barron from Armadale Triathlon Club was awarded the Community Coach of the Year for his outstanding work in setting up and developing the community around the club.

In 2021/22, Triathlon WA had 109 accredited coaches including 55 volunteer and 54 professional coaches.

Coaches	2019/20	2020/21	2021/22
Volunteer	53	62	55
Professional	50	53	54
Foundation	31	31	31
Development	54	61	58
Performance	17	22	18
High Performance	1	1	1
Males	54	69	64
Females	49	46	45
Total	103	115	109





TECHNICAL OFFICIAL REPORT

Written by Cathy Hoare

While the past season saw its challenges as we continued to work through COVID-19 restrictions, WA was fortunate enough to host majority of our events. Triathlon WA provided Technical teams at 39 events over the season ranging from International Events (GWM IRONMAN WA) to races supported by our Affiliated Clubs. We invested in providing additional Officials at club events to work with the volunteers around athlete safety and fairness. These events included:

- Corrigin Triathlon
- Rockingham Spring Triathlon
- SunSmart Kids Triathlon Armadale
- Kalgoorlie Women's Triathlon
- Bunbury Women's Triathlon
- Bunbury Triathlon Club Race

Over the season, 172 officiating positions were filled by our TWA Technical Officials

This season saw 51 accredited Officials in WA. While this number was a marginal decrease on previous years, we are pleased to provide quality officiating and support for our events in WA.

We would like to acknowledge the following Officials and their achievements during the year:

- Trevor Forward officiated at 13 events. We would like to personally thank Trevor for his dedication to the officiating program.
- Catherine LeGrand and Mike Heck were awarded the prestigious Steve Barrie Award for their support of the technical program. Mike and Catherine completed the Level 1 Technical Official Course in October 2021. Despite being new to the program, they were actively participating as Officials and both were deserving winners of this award.
- Frank Stapleton was selected for the 2020 Tokyo Olympics which took place in July 2021.

22 | TWA 21/22 Annual Report

TECHNICAL OFFICIAL REPORT CONTINUED

- Rob Wiles managed to achieve an amazing 25 years as a Technical Official. Rob is the first Official in WA to complete 25 years of service. He is most famous for his decorative penalty boxes at GWM IRONMAN WA with a Christmas theme (pictured below).
- Other Service to Sport awards were given to:
 Peter Hall for 5 years of service
 Mark Ward for 10 years of service and
 Gaye McKean for 15 years of service.

Two (2) major events were held in WA during the season – the GWM IRONMAN WA and the SunSmart Busselton 100. We fielded an entire Technical Team of WA Officials, which provided growth opportunity and experience for our team. The inaugural SunSmart Busselton 100 was held in April and once again provided opportunities for our Officials to be part of a mass participation event across two (2) days of racing. Both of these events require over 20 Officials, along with in-depth planning and assessment ahead of the event with Race Directors. Triathlon WA would like to thank these Officials for dedicating their time so that the athletes could race in a fair and safe environment.

Thank you to all of the volunteer Officials who get up in the dark and all kinds of weather to help at events. Your support and commitment to our sport is very much appreciated.



Penalty box designed and decorated by Rob Wiles





EVENTS REPORT

Written by Emily Ekert

Triathlon WA sanctioned 122 events across the State during the 2021/22 season. At these events, there was 13,481 race finishes (total number of times athletes crossed the finish line during the season) which was a 6.96% increase on race finishes in 2020/21 and a 19.12% increase on race finishes in 2019/20. This increase in event participation, coupled with a slight decrease in TWA memberships, indicates athletes engaged in the sport as an independent activity but were hesitant to commit long-term. This trend could be attributed to the uncertainty surrounding the COVID-19 pandemic.

Of the total race finishes, Standard and Premium TWA Members raced 7,103 times and non-members raced 6,378 times. This demonstrates that there is a significant opportunity for the Association and its clubs to convert participating non-members.

Junior (5-15 year olds) race finishes totalled 1,621 during the 2021/22 season which was made up of 595 race finishes by members and 1,026 race finishes by non-members. This is a considerable increase (47.90%) on junior race finishes in 2020/21 which suggests more juniors have been exposed to the sport. There is an opportunity to reduce the member gap by increasing regular club training sessions for juniors across the State.

This season, there were nine (9) events in the Senior State Series and five (5) events in the Junior State Series. A senior athlete's seven (7) best races and a junior athlete's four (4) best races earned them Triathlete of the Year points. The number of race starts by members in State Series events increased by a notable 15.52% this year.

Sanctioned Events	2019/20	2020/21	2021/22
Number of Events	93	131	122
Race Finishes	11,317	12,604	13,481
Average Number of Race Finishes Per Event	121.69	96.21	110.50
State Series	2019/20	2020/21	2021/22
State Series Total Participating Members	2019/20 1,075	2020/21	2021/22 1,667

24 | TWA 21/22 Annual Report

EVENTS REPORT

State Series

Event Name	Date		State Championship	Participating Members
LGM Industries Bunbury City Classic	17/10/21	Jnr & Snr	Standard	230
EXSS Sprint Duathlon	24/10/21	Jnr & Snr	Duathlon	151
City of Joondalup Coastal Quest	12/12/21	Jnr & Snr	Sprint	203
Oceanic Standard Distance	16/01/22	Senior		127
Rockingham Foreshore	06/02/22	Jnr & Snr		243
Joondalup Autumn Classic	07/03/22	Jnr & Snr	Aquathlon	106
Karri Valley Triathlon	19/03/22	Senior		155
X-Adventure Dunsborough	02/04/22	Senior	Cross Tri	40
SunSmart Busselton 100	30/04/22	Senior	Long Course	412
TOTAL	Unicom			1667

Interclub Series

Event Name	Date	Participating Club Members
LGM Industries Bunbury City Classic	17/10/21	203
Rockingham Spring Triathlon	31/10/21	80
EXSS Sprint Triathlon	28/11/21	45
Giant Mandurah State Interclubs	09/01/22	330
Oceanic Standard Distance	16/01/22	109
North Coast Aquathlon	04/02/22	33
Corrigin Triathlon	05/03/22	22
Albany Sprint	06/03/22	14
Karri Valley Triathlon	19/03/22	154
City of Joondalup Mullaloo Triathlon	27/03/22	79
Goldfields Classic OD	03/04/22	12
Esperance OD	17/04/22	7
SunSmart Busselton 100	30/04/22	389
TOTAL		1477



ROCKINGHAM FORESHORE TRIATHLON

Written by Rebecca Bury

On Sunday, 6 February 2022, Triathlon WA hosted the Rockingham Foreshore Triathlon at Bell Park in Rockingham. Despite COVID-19 continuing to impact participation across the sporting industry, the Rockingham Foreshore Triathlon was once again a sold out event.

The event comprised of the following distances:

- Sprint Triathlon (750m swim, 20km cycle, 5km run)
- Enticer Triathlon (200m swim, 7km cycle, 2km run)
- SunSmart Kids Triathlon (100m swim, 3km cycle, 500m run)

There were a total of 618 registered participants, 20 volunteers and an estimated 700 spectators.

Participants	SunSmart Kids Triathlon	Sprint	Enticer
Finishers	55	334	117
DNF / DNS	5	90	17
TOTALS	60	424	134

Conditions on race day were near perfect, with warm weather, very little wind and flat water. The morning was kicked off by the SunSmart Kids Triathlon Rockingham, which saw more than 50 junior athletes taking on the swim, bike, run course. The Enticer competitors took to the course next, followed by the Sprint athletes.

Being both a Junior and Senior State Series event competition was fierce across the board, but the Sprint race was especially exhilarating with some of WA's top talent taking on the fast, flat course in pursuit of the State Championship title.

Experienced triathlete Guy Crawford (Fremantle Tri Club) lead the pack for most of the race, but young-gun Zeke Tinley (Bunbury Tri Club) put the pedal to the metal on the run course to overtake Crawford and claim the State Sprint Champion title in a time of 00:56:28. Crawford came in second (2nd) a minute later and paratriathlete David Bryant (Stadium Tri Club) claimed third (3rd) place.

26 | TWA 21/22 Annual Report

ROCKINGHAM FORESHORE TRIATHLON CONTINUED

Female athlete Aleisha Wesley (North Coast Tri Club) was not far behind the male competitors, dominating the female field to finish in a time of 1:01:57. Wesley was crowned the Open Female champion taking her winning streak to an astonishing five (5) State Titles in a row for the 2021/22 season. Team XTR Tri Club athlete Indie Arbuckle finished second (2nd) and Kate Bevilaqua (Fremantle Tri Club) crossed the line in third (3rd) place.

Triathlon WA would like to thank the amazing event sponsors; City of Rockingham, Keep on Running, Beach Rock IGA, Tourism Rockingham, Quest Rockingham, Coast FM for their support and contribution to the event and all of the expo stall holders: Total Recovery WA, Keep on Running, Outside the Locker Room, PA Sports and Leisure and TransitionWear. TWA would like to extend an extra special thank you to all of the volunteers, staff, clubs (especially Rockingham Triathlon Club) and athletes who made this event possible. We appreciate your support and couldn't have done it without you!

















SUNSMART BUSSELTON FESTIVAL OF TRIATHLON

Written by Rebecca Bury

The SunSmart Busselton Festival of Triathlon took place on Friday, 29 April to Sunday, 1 May 2022. More than 1800 competitors flocked to Barnard Park in Busselton to participate in the Festival's events with sunshine and pleasant racing conditions all weekend.

Following the decision to end the licensing agreement with IRONMAN, the 21st edition of the Festival featured a new look and several new events.

Friday afternoon kicked off at twilight with the Keep on Running Busselton Fun Run. This race had three (3) distance options including a 500m Dash, the Magic Mile and a 5km Fun Run. There was a significant prize pool up for grabs in the Open category with Sam Mileham pipping Kurt Wesley for the win in a nail-biting finish. The first Open female to cross the 5km finish line in a blistering time of 18 minutes and 33 seconds was Lauren Hyde-Cooling.

As the sun rose on Saturday, 30 April, 1200+ Individual, Team and AquaBike competitors were getting ready to race in the first ever SunSmart Busselton 100. This marquee event was also the Triathlon WA State Long Course Championship for 2021/22.

From the 2km swim leg, Kurt Wesley (North Coast Tri Club) was the first athlete out of the water followed closely by Guy Crawford (Fremantle Tri Club) and Nathan Saunders. James Martin (Bunbury Tri Club) had the fastest overall cycle time across the 80km ride, but it was on the 18km run course that athletes were really put to the test.

Australian Defence Force athlete Alex Stuart finished in an astonishing time of 03:28:05 to claim the WA State Long Course Champion title and SunSmart Busselton 100 overall male winner. Less than two (2) minutes later, Wesley finished in second (2nd) place, followed closely by Mark Radziejewski in third (3rd) place.

In the female field, Australian Capital Territory athlete Tracy Clinch was crowned SunSmart Busselton 100 overall female winner in an incredible time of 3:49:31. Felicity Sheedy-Ryan (UWA Tri Club) used her experience to take out second (2nd) place, two (2) minutes behind Clinch. 2020 Champion, Dimity Lee-Duke (Bunbury Tri Club) finished in third (3rd) position.

In the age-group field, Rockingham triathlete Brett Johnson crossed the line in just 03:34:53 to finish in sixth (6th) place overall. Fiona Whelan was the fastest female age-group athlete in a time of 04:04:25.

SUNSMART BUSSELTON FESTIVAL OF TRIATHLON CONTINUED

AquaBike athletes completed the swim and bike portion of the SunSmart Busselton 100, with a 350m run to the finish line. Brad Kaye (North Coast Tri Club) and Alison Thompson (Exceed Tri Club) were the fastest male and female across the line.

Sunday morning brought another fantastic day of racing with the first ever Busselton Foreshore Sprint (750m swim, 16km bike, 4km run) and Enticer (200m swim, 8km bike, 2km run) races. This event sold out three (3) months prior to race day. The waitlist was also full.

David Bryant (Stadium Tri Club) put on an exceptional performance to win the Foreshore Sprint in 52 minutes and 14 seconds. Junior athletes Joshua Neervoort (Fremantle Tri Club) and Joshua Fletcher (North Coast Tri Club) took out second (2nd) and third (3rd) place respectively. The fastest overall female was Rebecca Kierath (Exceed Tri Club) with Stephanie White and Kimberley Hallett rounding out the podium. Will Cramsie (North Coast Tri Club) and Indie Arbuckle (Team XTR Tri Club) were the fastest athletes in the Enticer distance.

After the start of the Foreshore events, we saw the SunSmart Kids Triathlon Busselton. Over 260 children aged 7-15 years participated across the two (2) distances (short and long). This event was participation-focused, so every child was a winner.

Athletes and visitors of all ages enjoyed festivities in the Event Village including the Chat with the Pros, Transition Tours, the Technical Official Hot Desk, face painting, rock climbing, a caricaturist, the VIP function, food trucks, coffee vans, a livestream of the action on the big screen, and the many stalls at the Health and Lifestyle Expo.

This year, a Draft Legal component was introduced to the Festival to give our aspiring Elite Junior athletes an opportunity to race in a mixed relay format. The young guns competed in blistering pace over the course (200m swim, 4km bike and 2km run) before tagging their teammates. Any mistake was crucial as the gaps opened up in this high intensity racing. The team of Daniel Stewart (EFS Tri Club) and Will Cramsie (North Coast Tri Club) came in first for the win, with Indie Arbuckle (Team XTR Tri Club) and Ava Henville (Exceed Tri Club) second and rounding out the podium in third was Jacob Palmer (Exceed Tri Club) and Rebecca Puccini (UWA Tri Club). The future looks bright for all these juniors pushing their limits on short, high intensity racing and it is great to have another opportunity for them in Busselton.





SUNSMART BUSSELTON **FESTIVAL OF TRIATHLON** CONTINUED

Triathlon WA would like to thank our valued event sponsors and volunteers. Without their support, the event would not be possible; City of Busselton, SunSmart, Healthway, Tourism WA, Department of Local Government, Sport and Cultural Industries, Keep on Running, Star Physio, KC Australia, Pedal Mafia, KDK Family Law, KODA Nutrition, Hit FM, Outside of the Locker Room, Clip Media, Margaret River Busselton Tourism Association, MiTime and FinisherPix. We look forward to another excellent event in 2023.



Department of Local Government, Sport and Cultural Industries























O T OUTSIDE THE LOCKER ROOM

MARGARET RIVER **BUSSELTON** TOURISM **ASSOCIATION**

MARGARET RIVER REGION





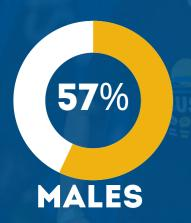
is mine to capture

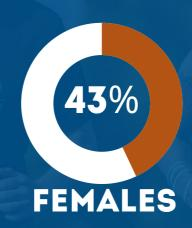
SUNSMART BUSSELTON FESTIVAL **OF TRIATHLON 2022 AT A GLANCE**

























31 | TWA 21/22 Annual Report



STOTRIATHLON WAANNUAL AWARDS

On Sunday, 22 May 2022, the 2021/22 Triathlon WA Annual Awards were held at Ambrose Estate in Wembley. Nearly 200 guests including TWA members, club committees, Board, staff, sponsors, life members and the Member for Churchlands, Ms Christine Tonkin MLA, attended to celebrate the many successes across our sport over the last 12 months.

Triathlon WA would like to congratulate the below award winners on their achievements and contributions in the 2021/22 season. We look forward to welcoming everyone back in 2022/23 for another fantastic year of racing.

Steve Barrie Technical Official of the Year

Catherine LeGrand and Mike Heck

- Officiated at 17 events since becoming accredited in October 2021
- Held a number of roles within the technical team

Technical Service Awards

- Peter Hall 5 years (North Coast Tri Club)
- Mark Ward 10 years (Non-Club)
- Gaye McKean 15 years (EFS Tri Club)
- Rob Wiles 25 years (Perth Hills Tri Club)

Community Coach of the Year

Alex Barron (Armadale Tri Club)

 Organised training and information sessions for his club and created a welcoming environment for athletes of all ages and abilities

Chris Hewitt Memorial Trophy

Karen Woods (Perth Tri Club)

- President of Perth Triathlon Club and Race Director at the Corrigin Triathlon
- Drove club development and participation opportunities

TRIATHLON WA ANNUAL AWARDS CONTINUED

Service to Sport

Mathew Jennings (Stadium Tri Club)

- Athlete, mentor, committee member, past President, technical official and coach
- Has been active in the Triathlon WA community for over 30 years and is a long course legend
- Was crucial in starting up the Karri Valley Triathlon
- Is an advocate for the benefits of triathlon within his club and the wider community

Individual Performance of the Year

David Bryant (Stadium Tri Club)

 Placed 4th in the PTS5 Category at the 2020 Paralympics in Tokyo

Development Athlete of the Year

Rhianna Hepburn (UWA Tri Club)

- Was part of the 2021/22 Talent Program
- Won the 2022 Oceania Junior Championships held in Victoria

Interclub Series Champions

North Metro Conference: North Coast Triathlon Club South Metro Conference: Mandurah Triathlon Club Regional Conference: Bunbury Triathlon Club Overall Champions: North Coast Triathlon Club

Champion Club

North Coast Triathlon Club



AGE GROUP TRIATHLETE OF THE YEAR WINNERS

Age Group	Female	Male
12-13	Ava Henville	Thor Sultana
14-15	Bridie Crew	Ivan Nagel
16-19	Emily White	James Kjellgren-Lewis
20-24	Megan Shine	Aidan Clark
25-29	Janne Liebmann	Hamish Delorenzo
30-34	Melanie Wade	Bryant Ware
35-39	Emma Moon	Drew Mitchell
40-44	Rebecca Lewis	Andrew Malatios
45-49	Kerri Renshaw	Bart Hollemans
50-54	Emma Leonard	Matt McKay
55-59	Fiona Longden	Phil Monks
60-64	Trish Vickery	Barry Silverlock
65-69	Jenny Owen	Steve Ware
70-74		David Whiteley
75-79	The state of the s	Dave Scott
Para	Sally Pilbeam	Dennis Devereaux

OPEN TRIATHLETE OF THE YEAR WINNERS

Place	Female	Male
1	Aleisha Wesley	Zeke Tinley
2	Kate Bevilaqua	Guy Crawford
3	Katherine Ryan	Matt Burton
4	Indie Arbuckle	Nick Thompson
5	Jessica Claxton	James Martin

SENIOR STATE SERIES EVENT WINNERS

Standard Championship (LGM Industries Bunbury City Classic)

Age Group	Female	Male
20-24	Megan Shine (Bunbury)	Aidan Clark (Mandurah)
25-29	Janne Liebmann (Fremantle)	Hamish Delorenzo (UWA)
30-34	Kate Lahart (Bunbury)	Mark Radziejewski (Non-club)
35-39	Emma Moon (Phoenix)	Drew Mitchell (Mandurah)
40-44	Rebecca Lewis (Exceed)	Mark Oakshott (Mandurah)
45-49	Kerri Renshaw (Team XTR)	Brad Wardrope (Mandurah)
50-54	Lisa Hitchcock (North Coast)	Matt McKay (Mandurah)
55-59	Caroline Anderson (BYL)	Gary Hardman (North Coast)
60-64	Robyn Scott (North Coast)	Barry Silverlock (North Coast)
65-69	Jenny Owen (EFS)	Steve Ware (Rockingham)
Para	THE PARTY OF THE P	Dennis Devereaux (Bunbury)
Open	Aleisha Wesley (North Coast)	Jonathan Sammut (UWA)

Duathlon Championship (EXSS Sprint Duathlon)

Age Group	Female	Male
20-24	VESTERN AUSTRALIA	Aidan Clark (Mandurah)
25-29	Janne Liebmann (Fremantle)	Ben Stone (Stadium)
30-34	Gloria Nock (Exceed)	Agostino Zurzolo (UWA)
35-39	Jude Millard (Non-club)	Drew Mitchell (Mandurah)
40-44	Rebecca Lewis (Exceed)	Andrew Malatios (Exceed)
45-49	Natasha Pertwee (Rockingham)	Brad Wardrope (Mandurah)
50-54	Lisa Hitchcock (North Coast)	Matt McKay (Mandurah)
55-59	Fiona Longden (North Coast)	Phil Monks (North Coast)
60-64	Trish Vickery (Busselton)	Barry Silverlock (North Coast)
65-69	Pamela Williams (Esperance)	Steve Ware (Rockingham)
75-79		Chris Limb (North Coast)
Para		Dennis Deveraux (Bunbury)
Open	Aleisha Wesley (North Coast)	Nick Thompson (UWA)

SENIOR STATE SERIES EVENT WINNERS

Sprint Championship (City of Joondalup Coastal Quest)

Age Group	Female	Male
20-24		Oliver Terry (UWA)
25-29	Janne Liebmann (Fremantle)	Jack McLeay (Exceed)
30-34	Melanie Wade (Stadium)	Mark Radziejewski (Non-club)
35-39	Emma Moon (Phoenix)	Loic Draoulec (Stadium)
40-44	Rebecca Preston (Exceed)	Andrew Malatios (Exceed)
45-49	Kerri Renshaw (Team XTR)	Bart Hollemans (Oceanic)
50-54	Emma Leonard (North Coast)	Matt McKay (Mandurah)
55-59	Fiona Longden (North Coast)	Andrew Johns (Bunbury)
60-64	Trish Vickery (Busselton)	Barry Silverlock (North Coast)
65-69	Jenny Owen (EFS)	Steve Ware (Rockingham)
Open	Aleisha Wesley (North Coast)	Matt Burton (Oceanic)

Aquathlon Championship (Joondalup Autumn Classic)

Age Group	Female	Male
20-24		Aidan Clark (Mandurah)
25-29	Sarah Nisbet (Stadium)	Brynn Wells (Bunbury)
30-34	Melanie Wade (Stadium)	Bryant Ware (Fremantle)
35-39	Emma Moon (Phoenix)	Philipp Albert (North Coast)
40-44	Petra Jerejian (North Coast)	Andrew Malatios (Exceed)
45-49	Kerri Renshaw (Team XTR)	Jason Bonser (Mandurah)
50-54	Emma Leonard (North Coast)	Russell Harris (Mandurah)
55-59	Caroline Anderson (BYL)	Robin Wilson (Stadium)
60-64	Robyn Scott (North Coast)	Barry Silverlock (North Coast)
65-69	Jenny Owen (EFS)	The same of the same of
75-79		Dave Scott (Perth)
Open	Felicity Sheedy-Ryan (UWA)	Zeke Tinley (Bunbury)

SENIOR STATE SERIES EVENT WINNERS

Cross Tri Championship (X-Adventure Dunsborough)

Age Group	Female	Male
30-34	Kate Mead (Perth)	Mitch McKenzie (Mandurah)
35-39	Michelle Carranza (Fremantle)	Drew Mitchell (Mandurah
40-44	Kate Atkinson (Stadium)	Chad Mead (Bunbury)
45-49	Diana Barnett (Busselton)	Cedric Boudier (Non-Club)
50-54	Pip Laufmann (Stadium)	Kevin Netto (Fremantle)
55-59	Sue Scott (North Coast)	Andrew Johns (Bunbury)
60-64		Richard Burnell (EFS)
70-74		David Whitely (Mandurah)
Open	Dimity-Lee Duke (Bunbury)	Zeke Tinley (Bunbury)

Long Course Championship (SunSmart Busselton 100)

Age Group	Female	Male
20-24	Megan Shine (Bunbury)	Harry Sinclair (Non-club)
25-29	Janne Leibmann (Fremantle)	Hamish Delorenzo (UWA)
30-34	Clodagh Glynn (Stadium)	James O'Neill (Fremantle)
35-39	Emma Moon (Phoenix)	Brett Johnson (Rockingham)
40-44	Nikki Pursell (Fremantle)	Andrew Malatios (Exceed)
45-49	Sue Beattie (Stadium)	Bart Hollemans (Oceanic)
50-54	Ruth Murdie (Exceed)	Matt Mckay (Mandurah)
55-59	Caroline Anderson (BYL)	Tim Howley (Fremantle)
60-64	June Ward (Fremantle)	Douglas Robertson (Stadium)
65-69	Audrey Hull (EFS)	Steve Ware (Rockingham)
70-74	MON	David Whiteley (Mandurah)
Para	Sally Pilbeam (North Coast)	Dennis Devereaux (Bunbury)
Open	Felicity Sheedy-Ryan (UWA)	Alex Stuart (ADF)



TRIATHLON WESTERN AUSTRALIA INC. ABN 94 233 007 720

FINANCIAL REPORT FOR THE YEAR ENDED
30 JUNE 2022

TRIATHLON WESTERN AUSTRALIA INC.

CONTENTS

	PAGE
Board's Declaration	3
Independent Auditor's Report	4
Statement of Profit or Loss	6
Statement of Financial Position	7
Statement of Changes in Equity	8
Statement of Cash Flows	9
Notes to the Financial Statements	10
Auditor's Independence Declaration	21

TRIATHLON WESTERN AUSTRALIA INC. BOARD DECLARATION

The Board has determined that Triathlon Western Australia Inc. is not a reporting entity.

The Board has determined that this special purpose financial report should be prepared in accordance with accounting policies outlined in Note 1 to the financial statements.

The Board Members of Triathlon Western Australia Inc. declare that:

- 1. The financial statements and notes, as set out herein:
 - give a true and fair view of Triathlon Western Australia Inc.'s financial position as at 30 June 2022 and its performance for the year ended on that date; and
 - Comply with the Australian Accounting Standards (including the Australian Accounting Interpretations) to the extent described in Note 1 to the financial statements, and the Associations Incorporation Act 2015; and
- In the Board Members' opinion, there are reasonable grounds to believe that Triathlon Western Australia Inc. will be able to pay its debts as and when they fall due and payable.

This declaration is made in accordance with a resolution of the Board of Triathlon Western Australia Inc.

Quequefor

President Treasurer

15.09.2022



INDEPENDENT AUDITOR'S REPORT TO THE BOARD OF TRIATHLON WESTERN AUSTRALIA INC.

Opinion

We have audited the financial report of Triathlon Western Australia Inc. ('the Association'), which comprises the statement of financial position as at 30 June 2022, the statement of profit or loss and other comprehensive income, statement of changes in equity and statement of cash flows for the year then ended, and notes to the financial statements, including a summary of significant accounting policies and the Board Declaration.

In our opinion the accompanying financial report gives a true and fair view of the financial position of the Association as at 30 June 2022, and of its financial performance for the year then ended in accordance with the *Associations Incorporation Act 2015* and the Australian Accounting Standards to the extent described in Note 2 to the financial statements.

Basis for Opinion

We conducted our audit in accordance with Australian Auditing Standards. Our responsibilities under those standards are further described in the *Auditor's Responsibilities for the Audit of the Financial Report* section of our report. We are independent of the Association in accordance with the ethical requirements of the Accounting Professional and Ethical Standards Board's APES 110 *Code of Ethics for Professional Accountants (including Independence Standards)* ('the Code') that are relevant to our audit of the financial report in Australia. We have also fulfilled our other ethical responsibilities in accordance with the Code.

We believe that the audit evidence we have obtained is sufficient and appropriate to provide a basis for our opinion.

Emphasis of Matter - Basis of Accounting

We draw attention to Note 2 to the financial report, which describes the basis of accounting. The financial report has been prepared for the purpose of fulfilling the Association's financial reporting responsibilities under the *Associations Incorporation Act 2015*. As a result, the financial report may not be suitable for another purpose. Our opinion is not modified in respect of this matter.

Responsibilities of Board for the Financial Report

The Board is responsible for the preparation and fair presentation of the financial report in accordance with the financial reporting requirements of the *Associations Incorporation Act 2015* and for such internal control as the Board determines is necessary to enable the preparation of a financial report that is free from material misstatement, whether due to fraud or error.

In preparing the financial report, the Board is responsible for assessing the Association's ability to continue as a going concern, disclosing, as applicable, matters relating to going concern and using the going concern basis of accounting unless the Board either intends to liquidate the Association or to cease operations, or has no realistic alternative but to do so. The Board is responsible for overseeing the Association's financial reporting process.

Auditor's Responsibilities for the Audit of the Financial Report

Our objectives are to obtain reasonable assurance about whether the financial report as a whole is free from material misstatement, whether due to fraud or error, and to issue an auditor's report that includes our opinion. Reasonable assurance is a high level of assurance, but is not a guarantee that an audit conducted in accordance with the Australian Auditing Standards will always detect a material misstatement when it exists.



Misstatements can arise from fraud or error and are considered material if, individually or in the aggregate, they could reasonably be expected to influence the economic decisions of users taken on the basis of this financial report.

As part of an audit in accordance with the Australian Auditing Standards, we exercise professional judgement and maintain professional scepticism throughout the audit.

We also:

- Identify and assess the risks of material misstatement of the financial report, whether due to fraud
 or error, design and perform audit procedures responsive to those risks, and obtain audit
 evidence that is sufficient and appropriate to provide a basis for our opinion. The risk of not
 detecting a material misstatement resulting from fraud is higher than for one resulting from error,
 as fraud may involve collusion, forgery, intentional omissions, misrepresentations, or the override
 of internal control.
- Obtain an understanding of internal control relevant to the audit in order to design audit procedures that are appropriate in the circumstances, but not for the purpose of expressing an opinion on the effectiveness of the Association's internal control.
- Evaluate the appropriateness of accounting policies used and the reasonableness of accounting estimates and related disclosures made by the Board.
- Conclude on the appropriateness of the Board's use of the going concern basis of accounting and, based on the audit evidence obtained, whether a material uncertainty exists related to events or conditions that may cast significant doubt on the Association's ability to continue as a going concern. If we conclude that a material uncertainty exists, we are required to draw attention in our auditor's report to the related disclosures in the financial report or, if such disclosures are inadequate, to modify our opinion. Our conclusions are based on the audit evidence obtained up to the date of our auditor's report. However, future events or conditions may cause the Association to cease to continue as a going concern.
- Evaluate the overall presentation, structure and content of the financial report, including the disclosures, and whether the financial report represents the underlying transactions and events in a manner that achieves fair presentation.

We communicate with the Board regarding, among other matters, the planned scope and timing of the audit and significant audit findings, including any significant deficiencies in internal control that we identify during our audit.

Reliance Auditing Services

Reliance Auditing Services (WA) Pty Ltd

Naz Randeria Managing Director

Perth

15 September 2022

TRIATHLON WESTERN AUSTRALIA INC. STATEMENT OF PROFIT OR LOSS AND OTHER COMPREHENSIVE INCOME

FOR THE YEAR ENDED 30 JUNE 2022

	2022	2021
Note	\$	\$
Revenue and other income 2	1,242,848	2,112,951
Expenditure		
Depreciation and amortisation	(4,643)	5,316
Grants to other organisations	(12,000)	(400)
Marketing & communications	(83,161)	(99,041)
Office & occupancy	(55,406)	(69,401)
Project activities	(371,705)	(687,635)
Staffing and contractors	(572,702)	(744,602)
Travel & accommodation	(27,091)	(28,141)
Other expenses	(67,676)	(79,576)
Total expenditure	(1,194,384)	(1,703,480)
Net surplus for the year	48,464	409,470
Other comprehensive income	-	
Total comprehensive income for the year	48,464	409,470

The above statement of profit or loss and other comprehensive income should be read in conjunction with the accompanying notes.

TRIATHLON WESTERN AUSTRALIA INC. STATEMENT OF FINANCIAL POSITION

AS AT 30 JUNE 2022

	-		
		2022	2021
	Note	\$	\$
Current Assets			
Cash and cash equivalents	3	946,691	889,947
Trade and other receivables	4	60,623	85,874
Prepayments	5	5,864	2,529
Total Current Assets	_	1,013,178	978,350
Non-Current Assets			
Deposits	7	4,988	3,000
Plant and equipment	14	15,139	5,179
Intangible assets	8	10,420	
Total Non-Current Assets		30,547	8,179
Total Assets		1,043,725	986,529
Current Liabilities			
Trade and other payables	9	88,823	94,838
Provisions	11	37,856	24,780
Total Current Liabilities		126,679	119,618
Non-Current Liabilities			
Provisions	11	3,910	2,239
Total Non-Current Liabilities		3,910	2,239
Total Liabilities	_	130,589	121,857
Net Assets		913,136	864,672
Equity			
Retained surplus	_	913,136	864,672
Total Equity	_	913,136	864,672

The above statement of financial position should be read in conjunction with the accompanying notes.

TRIATHLON WESTERN AUSTRALIA INC. STATEMENT OF CHANGES IN EQUITY

FOR THE YEAR ENDED 30 JUNE 2022

	Retained Surplus	Total Equity
At 30 June 2020	455,202	455,202
Surplus for the year	409,470	409,470
Other comprehensive income		-
Total comprehensive income for the year	409,470	409,470
At 30 June 2021	864,672	864,672
At 30 June 2021	864,672	864,672
Surplus for the year	48,464	48,464
Other comprehensive income		-
Total comprehensive income for the year	48,464	48,464
At 30 June 2022	913,136	913,136

The above statement of changes in equity should be read in conjunction with the accompanying notes.

TRIATHLON WESTERN AUSTRALIA INC. STATEMENT OF CASH FLOWS

FOR THE YEAR ENDED 30 JUNE 2022

		2022	2021
Not	te	\$	\$
Cash flows from operating activities			
Receipts from grants		650,206	345,958
Receipts from other operating activities		727,326	1,500,495
Payments to suppliers and employees		(1,295,875)	(1,570,928)
Interest received		110	235
Net cash flows from operating activities 13	3	81,767	275,760
Cash flows from investing activities			
Payments for plant and equipment		(12,193)	(5,179)
Payments for intangible assets		(12,830)	-
Net cash flows used in investing activities		(25,023)	(5,179)
		, , ,	
Net cash flows used in financing activities		-	
Net increase in cash and cash equivalents		56,744	270,581
Cash and cash equivalents at beginning of the year		889,947	619,366
Cash and cash equivalents at end of the year 5	;	946,691	889,947

The above statement of cash flows should be read in conjunction with the accompanying notes.

FOR THE YEAR ENDED 30 JUNE 2022

1. SUMMARY OF SIGNIFICANT ACCOUNTING POLICIES

Basis of Preparation

The financial report is a special purpose financial report prepared in order to satisfy the financial reporting requirements of the Associations Incorporation Act 2015. The Board Members have determined that Triathlon Western Australia Inc. is not a reporting entity.

The financial report covers Triathlon Western Australia Inc. as an individual entity. Triathlon Western Australia Inc. is an association incorporated in Western Australia under the Associations Incorporation Act 2015.

The principal activity of Triathlon Western Australia Inc. is the governance, development and delivery of triathlon, duathlon, aquathlon and health in Western Australia.

The report has been prepared in accordance with the requirements of the Associations Incorporation Act 2015 and the following Australian Accounting Standards:

AASB 101	Presentation of Financial Statements
AASB 107	Statement of Cash Flows
AASB 108	Accounting Policies, Changes in Accounting Estimates and Errors
AASB 1048	Interpretation of Standards
AASB 1054	Australian Additional Disclosures

No other applicable Accounting Standards, Australian Accounting Interpretations or other authoritative pronouncements of the Australian Accounting Standards Board have been applied.

The financial report has been prepared on an accrual basis and is based on historical costs. It does not take into account changing money values, or except where stated, current valuations of non-current assets. Cost is based on the fair values of the consideration given in exchange for assets.

The following is a summary of the material accounting policies adopted by Triathlon Western Australia Inc. in the preparation of the financial report. The accounting policies have been consistently applied, unless otherwise stated.

FOR THE YEAR ENDED 30 JUNE 2022

1. SUMMARY OF SIGNIFICANT ACCOUNTING POLICIES, CONTINUED

Significant accounting judgments, estimates and assumptions

The carrying amount of certain assets and liabilities is often determined based on estimates and assumptions of future events. The key estimates and assumptions that have a significant risk of causing a material adjustment to the carrying amounts of certain assets and liabilities within the next annual reporting year are:

(i) Impairment of non-financial assets

The Association assesses impairment of all assets at each reporting date by evaluating conditions specific to the Association and to the particular asset that may lead to impairment. These include asset performance, technology and economic and political environments. If an impairment trigger exists, the recoverable amount of the asset is determined.

(ii) Estimation of useful lives of assets

The estimation of the useful lives of assets has been based on historical experience as well as manufacturers' warranties (for plant and equipment) and turnover policies. In addition, the condition of the assets is assessed at least once every year and considered against the remaining useful life. Adjustments to useful lives are made when considered necessary.

(iii) Long service leave

The Association measures long service leave liability based on estimates of future employee retention rates and pay increases.

Cash and cash equivalents

Cash and cash equivalents includes cash on hand, deposits held at call with banks, other highly liquid investments with original maturities of three months or less, and bank overdrafts.

For the purposes of the statement of cash flows, cash includes cash and cash equivalents as defined above, net of outstanding bank overdrafts.

Trade and other receivables

A receivable represents the Association's right to an amount of consideration that is unconditional (i.e., only the passage of time is required before payment of the consideration is due). Refer to accounting policies of financial assets, Financial instruments – initial recognition and subsequent measurement.

FOR THE YEAR ENDED 30 JUNE 2022

1. SUMMARY OF SIGNIFICANT ACCOUNTING POLICIES, CONTINUED

Financial instruments

A financial instrument is any contract that gives rise to a financial asset of one entity and a financial liability or equity instrument of another entity.

i) Financial assets

Initial recognition and measurement

Financial assets are classified, at initial recognition, as subsequently measured at amortised cost, fair value through other comprehensive income (OCI), and fair value through profit or loss.

The classification of financial assets at initial recognition depends on the financial asset's contractual cash flow characteristics and the Association's business model for managing them. With the exception of trade receivables that do not contain a significant financing component or for which the Association has applied the practical expedient, the Association initially measures a financial asset at its fair value plus, in the case of a financial asset not at fair value through profit or loss, transaction costs.

In order for a financial asset to be classified and measured at amortised cost or fair value through OCI, it needs to give rise to cash flows that are 'solely payments of principal and interest (SPPI)' on the principal amount outstanding. This assessment is referred to as the SPPI test and is performed at an instrument level.

The Association's business model for managing financial assets refers to how it manages its financial assets in order to generate cash flows. The business model determines whether cash flows will result from collecting contractual cash flows, selling the financial assets, or both.

Subsequent measurement

For purposes of subsequent measurement, financial assets are classified in four categories:

- Financial assets at amortised cost (debt instruments)
- Financial assets at fair value through OCI with recycling of cumulative gains and losses (debt instruments)
- Financial assets designated at fair value through OCI with no recycling of cumulative gains and losses upon derecognition (equity instruments)
- Financial assets at fair value through profit or loss.

Financial assets at amortised cost (debt instruments)

This category is the most relevant to the Association. The Association measures financial assets at amortised cost if both of the following conditions are met:

- The financial asset is held within a business model with the objective to hold financial assets in order to collect contractual cash flows; and
- The contractual terms of the financial asset give rise on specified dates to cash flows that are solely payments of principal and interest on the principal amount outstanding

Financial assets at amortised cost are subsequently measured using the effective interest (EIR) method and are subject to impairment. Gains and losses are recognised in profit or loss when the asset is derecognised, modified or impaired.

The Association's financial assets at amortised cost includes cash and cash equivalents and trade and other receivables.

FOR THE YEAR ENDED 30 JUNE 2022

1. SUMMARY OF SIGNIFICANT ACCOUNTING POLICIES, CONTINUED

Financial instruments (continued)

Derecognition

A financial asset (or, where applicable, a part of a financial asset or part of a group of similar financial assets) is primarily derecognised when:

- The rights to receive cash flows from the asset have expired; or
- The Association has transferred its rights to receive cash flows from the asset or has assumed an obligation to pay the received cash flows in full without material delay to a third party under a 'pass-through' arrangement; and either (a) the Association has transferred substantially all the risks and rewards of the asset, or (b) the Association has neither transferred nor retained substantially all the risks and rewards of the asset, but has transferred control of the asset.

When the Association has transferred its rights to receive cash flows from an asset or has entered into a pass-through arrangement, it evaluates if, and to what extent, it has retained the risks and rewards of ownership. When it has neither transferred nor retained substantially all of the risks and rewards of the asset, nor transferred control of the asset, the Association continues to recognise the transferred asset to the extent of its continuing involvement. In that case, the Association also recognises an associated liability. The transferred asset and the associated liability are measured on a basis that reflects the rights and obligations that the Association has retained.

Impairment of financial assets

The Association recognises an allowance for expected credit losses (ECLs) for all debt instruments not held at fair value through profit or loss. ECLs are based on the difference between the contractual cash flows due in accordance with the contract and all the cash flows that the Association expects to receive, discounted at an approximation of the original effective interest rate.

ECLs are recognised in two stages. For credit exposures for which there has not been a significant increase in credit risk since initial recognition, ECLs are provided for credit losses that result from default events that are possible within the next 12-months (a 12-month ECL). For those credit exposures for which there has been a significant increase in credit risk since initial recognition, a loss allowance is required for credit losses expected over the remaining life of the exposure, irrespective of the timing of the default (a lifetime ECL).

For trade receivables, the Association applies a simplified approach in calculating ECLs. Therefore, the Association does not track changes in credit risk, but instead recognises a loss allowance based on lifetime ECLs at each reporting date. The Association has established a provision matrix that is based on its historical credit loss experience, adjusted for forward-looking factors specific to the debtors and the economic environment.

The Association considers a financial asset in default when contractual payments are 60 days past due. However, in certain cases, the Association may also consider a financial asset to be in default when internal or external information indicates that the Association is unlikely to receive the outstanding contractual amounts in full before taking into account any credit enhancements held by the Association. A financial asset is written off when there is no reasonable expectation of recovering the contractual cash flows.

FOR THE YEAR ENDED 30 JUNE 2022

1. SUMMARY OF SIGNIFICANT ACCOUNTING POLICIES, CONTINUED

Financial instruments (continued)

ii) Financial liabilities

Initial recognition and measurement

Financial liabilities are classified, at initial recognition, as financial liabilities at fair value through profit or loss, loans and borrowings, and payables.

All financial liabilities are recognised initially at fair value and, in the case of loans and borrowings and payables, net of directly attributable transaction costs.

The Association's financial liabilities include trade and other payables.

Subsequent measurement

The measurement of financial liabilities depends on their classification, as described below:

Financial liabilities at fair value through profit or loss

Financial liabilities at fair value through profit or loss include financial liabilities held for trading and financial liabilities designated upon initial recognition as at fair value through profit or loss.

Financial liabilities are classified as held for trading if they are incurred for the purpose of repurchasing in the near term.

Gains or losses on liabilities held for trading are recognised in the statement of profit or loss.

Financial liabilities designated upon initial recognition at fair value through profit or loss are designated at the initial date of recognition, and only if the criteria in AASB 9: Financial instruments are satisfied. The Association has not designated any financial liability as at fair value through profit or loss.

Derecognition

A financial liability is derecognised when the obligation under the liability is discharged or cancelled or expires. When an existing financial liability is replaced by another from the same lender on substantially different terms, or the terms of an existing liability are substantially modified, such an exchange or modification is treated as the derecognition of the original liability and the recognition of a new liability. The difference in the respective carrying amounts is recognised in the statement of profit or loss.

Plant and equipment

Plant and equipment is stated at historical cost less accumulated depreciation and any accumulated impairment losses. Such cost includes the cost of replacing parts that are eligible for capitalisation when the cost of replacing the parts is incurred. All other repairs and maintenance are recognised in the profit or loss as incurred.

The cost of each item of plant and equipment is written off over its expected economic life, adjusted for any salvage value if applicable. Depreciation is provided for at the rates specified in the small business entity simplified depreciation tax rules.

Derecognition

An item of plant and equipment is derecognised upon disposal or when no further future economic benefits are expected from its use or disposal.

Impairment

Plant and equipment is reviewed for impairment if there is any indication that the carrying amount may not be recoverable.

FOR THE YEAR ENDED 30 JUNE 2022

1. SUMMARY OF SIGNIFICANT ACCOUNTING POLICIES, CONTINUED

Intangible assets

Intangible assets acquired separately are measured on initial recognition at cost. Following initial recognition, intangible assets are carried at cost less any accumulated amortisation and accumulated impairment losses. Internally generated intangibles are not capitalised and the related expenditure is reflected in profit or loss in the period in which it is incurred.

The useful lives of intangible assets are assessed as either finite or indefinite. Intangible assets with finite lives are amortised over the useful economic life and assessed for impairment whenever there is an indication that the intangible asset may be impaired. The amortisation period and the amortisation method for an intangible asset with a finite useful life are reviewed at least at the end of each reporting period. Changes in the expected useful life or the expected pattern of consumption of future economic benefits embodied in the asset are considered to modify the amortisation period or method, as appropriate, and are treated as changes in accounting estimates. The amortisation expense on intangible assets with finite lives is recognised in the statement of profit or loss and other comprehensive income in the expense category that is consistent with the function of the intangible assets.

Intangible assets with indefinite useful lives are not amortised, but are tested for impairment annually. The assessment of indefinite life is reviewed annually to determine whether the indefinite life continues to be supportable. If not, the change in useful life from indefinite to finite is made on a prospective basis.

Wehsites

Websites are initially recognised at cost and are amortised on a straight-line basis over 5 years.

Trade and other payables

Trade payables and other payables are carried at amortised cost and due to their short-term nature are not discounted. They represent liabilities for goods and services provided to the Association prior to the end of the financial year that are unpaid and arise when the Association becomes obliged to make future payments in respect of the purchase of these goods and services. The amounts are unsecured and are usually paid within 30 days of recognition.

Provisions

Provisions are recognised when Triathlon Western Australia Inc. has legal or constructive obligation, as a result of past events, for which it is probable that an outflow of economic benefits will result, and that outflow can be reliably measured.

Provision recognised represent the best estimate of the amounts required to settle the obligation at reporting date.

GST

Revenues, expenses and assets are recognised net of the amount of GST except:

- when the GST incurred on a purchase of goods and services is not recoverable from the taxation authority, in which case the GST is recognised as part of the cost of acquisition of the asset or as part of the expense item as applicable, and
- · receivables and payables, which are stated with the amount of GST included.

The net amount of GST recoverable from, or payable to, the taxation authority is included as part of receivables or payables in the statement of financial position.

Commitments are disclosed net of the amount of GST recoverable from, or payable to, the taxation authority.

FOR THE YEAR ENDED 30 JUNE 2022

1. SUMMARY OF SIGNIFICANT ACCOUNTING POLICIES, CONTINUED

Employee entitlements

(i) Wages, salaries and annual leave

Liabilities for wages and salaries, including non-monetary benefits and annual leave expected to be settled within 12 months of the reporting date are recognised in respect of employees' services up to the reporting date. They are measured at the amounts expected to be paid when the liabilities are settled and reported as current liabilities in the statement of financial position.

(ii) Long service leave and other employee entitlements expected to be settled more than 12 months from the reporting date

The liability for long service leave and other employee entitlements expected to be settled more than 12 months from the reporting date is recognised and measured as the present value of expected future payments to be made in respect of services provided by employees up to the reporting date using the projected unit credit method. Consideration is given to expected future wage and salary levels, experience of employee departures, and years of service. Expected future payments are discounted using market yields at the reporting date on national government bonds with terms to maturity and currencies that match, as closely as possible the estimated future cash outflows.

Revenue recognition

Revenue is measured at the fair value of the consideration received or receivable after taking into account any trade discounts and volume rebates allowed. For this purpose, deferred consideration is not discounted to present values when recognising revenue.

Interest revenue is recognised using the effective interest method, which for floating rate financial assets is the rate inherent in the instrument. Dividend revenue is recognised when the right to receive a dividend has been established.

Revenue recognition relating to the provision of services is determined with reference to the stage of completion of the transaction at reporting date and where outcome of the contract can be estimated reliably. Stage of completion is determined with reference to the services performed to date as a percentage of total anticipated services to be performed. Where the outcome cannot be estimated reliably, revenue is recognised only to the extent that related expenditure is recoverable.

All revenue is stated net of the amount of goods and services tax (GST).

Grants and Subsidies

Grant income for contracts with sufficiently specific performance obligations is recognised over time as the performance obligations are satisfied. Grant income for contracts that do not have sufficiently specific performance obligations is recognised immediately upon receipt.

Income Tax

The financial statements have been prepared on the basis that Triathlon Western Australia Inc. is exempt from income tax.

Comparative information

Comparative information has been restated wherever possible to conform to current year figures.

FOR THE YEAR ENDED 30 JUNE 2022

	2022	2021
	\$	\$
. REVENUE AND EXPENSES		
Revenue		
Grants	589,700	963,580
Membership & affiliation income	123,451	163,981
Commercial income	63,347	70,082
Events income	452,176	898,750
Interest income	110	235
Sundry income	14,064	16,323
Total revenue and other income	1,242,848	2,112,951
3. CASH AND CASH EQUIVALENTS		
Cash at bank	793,298	731,434
Debit card	1,362	6,563
Petty cash	-	2
Term deposit	152,031	151,949
	946,691	889,947
4. TRADE AND OTHER RECEIVABLES		
Trade debtors	56,704	74,423
Rental bond	-	4,739
GST receivable	3,647	6,712
Other receivables	272	-
	60,623	85,874

Other receivables are non-interest bearing and generally on 90-day terms. Due to the short-term return, their carrying values approximate their fair values.

5. PREPAYMENTS

Prepayments	 5,864	2,529
	5,864	2,529

FOR THE YEAR ENDED 30 JUNE 2022

		2022	2021
		\$	\$
6.	DEPOSITS		
Non	-current		
Secu	urity deposits	4,988	3,000
		4,988	3,000
7.	PLANT AND EQUIPMENT		
Plan	nt and equipment		
	cost	10,725	12,043
- ac	cumulated depreciation	(7,271)	(6,863)
		3,454	5,180
Spo	rting equipment		
- at	cost	12,193	31,690
- ac	cumulated depreciation	(508)	(31,690)
		11,685	
Tota	al plant and equipment	15,139	5,180
Rec	onciliation of carrying amount at the beginning and end of the ye	ar	
Offic	ce furniture and equipment		
	ying amount at beginning of year	5,180	555
	itions	- (4 = 0.0)	5,180
Dep	reciation expense	(1,726)	(555)
Carr	ying amount at end of year	3,454	5,180
Spo	rting equipment		
	ying amount at beginning of year	10.100	-
	itions reciation expense	12,193 (508)	-
Carr	ying amount at end of year	11,685	

FOR THE YEAR ENDED 30 JUNE 2022

	2022	2021
	\$	\$
8. INTANGIBLE ASSETS		_
Website		
- at cost	12,830	_
- accumulated depreciation	(2,410)	-
	10,420	-
Reconciliation of carrying amount at the beginning and end of the year	r	
Website		
Carrying amount at beginning of year	-	-
Additions	12,830	-
Amortisation expense	(2,410)	-
Carrying amount at end of year	10,420	_
9. TRADE AND OTHER PAYABLES		
Trade payables	25,024	22,273
Accrued expenses	13,019	19,528
Income in advance	36,921	44,000
PAYG and superannuation payable	13,859	9,037
	88,823	94,838
Trade and other payables are non-interest bearing and generally settled short-term nature, their carrying amount is assumed to approximate their f		Due to their
10. PROVISIONS		
Current		
Annual leave	32,030	19,063
Long service leave	5,826	5,717
	37,856	24,780
Non-current		
Long service leave	3,910	2,239
	3,910	2,239

FOR THE YEAR ENDED 30 JUNE 2022

	2022	2021
	\$	\$
11. CASH FLOW RECONCILIATION		
Reconciliation of net profit after tax to net cash flows from operations		
	2022	2021
	\$	\$
Net surplus after tax	48,464	409,470
Adjustments for:		
Depreciation and amortisation	4,643	(5,316)
Interest on lease liability	-	(250)
Changes in assets and liabilities:		
Decrease / (increase) in receivables	23,263	(55,114)
(Increase) / decrease in prepayments	(3,335)	278,290
Decrease in payables	(6,015)	(353,598)
Increase in provisions	14,747	2,277
Net cash flows provided by operations	81,767	275,760

12. EXPENDITURE COMMITMENTS

The Association has no expenditure commitments.

13. CONTINGENT ASSETS AND CONTINGENT LIABILITIES

The Association has no contingent assets or contingent liabilities.

14. AUDITOR'S REMUNERATION

The auditor of the Association for the year ended 30 June 2022 is Reliance Auditing Services.

Audit fees for audit of the financial report

Amounts received or due and receivable by Reliance Auditing Services:

mounte received or add and receivable by Renance Madring Corvices.		
- relating to the current year	4,900	4,700
	4 900	4 700

SIGNIFICANT EVENTS AFTER THE BALANCE DATE

No circumstances or events have arisen subsequent to the end of the year that have had, or are likely to have, a material impact on the operations of the Association or the financial statements.

16. ASSOCIATION INFORMATION

The principal place of business is Sport HQ, 203 Underwood Avenue, Floreat, WA 6014.



AUDITOR'S INDEPENDENCE DECLARATION TO THE BOARD OF TRIATHLON WESTERN AUSTRALIA INC.

In accordance with the requirements of section 80 of the *Associations Incorporation Act 2015*, as lead auditor for the audit of Triathlon Western Australia Inc. for the year ended 30 June 2022, I declare that, to the best of my knowledge and belief, there have been no contraventions of:

- the auditor independence requirements of the Associations Incorporation Act 2015 in relation to the audit; and
- any applicable code of professional conduct in relation to the audit.

Reliance Auditing Services

Reliance Auditing Services (WA) Pty Ltd

Naz Randeria Managing Director

Perth

15 September 2022





Phone: 08 9443 9778

Email: admin@wa.triathlon.org.au

Address: 203 Underwood Avenue

Floreat WA 6014

Web: www.triwa.com.au







